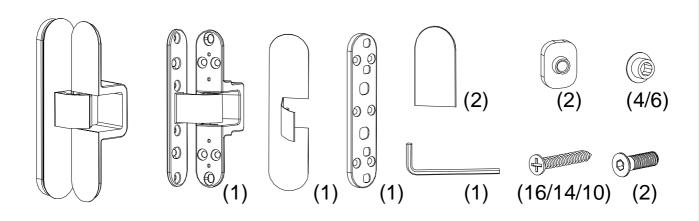


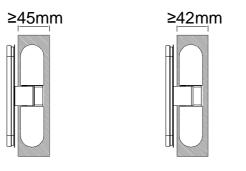
VANISHED HINGE (ADJUSTABLE)

| Model   | Loading | Hold-open |
|---------|---------|-----------|
| WJ201BS | 160kg   | 95°       |
| WJ201BT | 160kg   | N/A       |
| WJ203BS | 120kg   | 95°       |
| WJ203BT | 120kg   | N/A       |
| WJ205BS | 60kg    | 95°       |
| WJ205BT | 60kg    | N/A       |

## Bill of Material

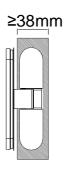


## **Door Thickness**



FOR WJ201BS/BT

FOR WJ203BS/BT



FOR WJ205BS/BT

