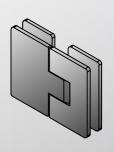
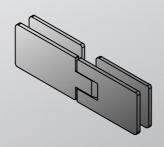
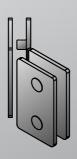
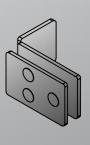
BESTKO®









DESIRE SHOWER HINGE

SERIES 4



Desire, the ideal shower hinge.

Shower enclosures fit neatly into bathrooms and ensuites creating a stylish and practical setting. The selection of shower hinge is important because it provides not only the function but with design as a whole.

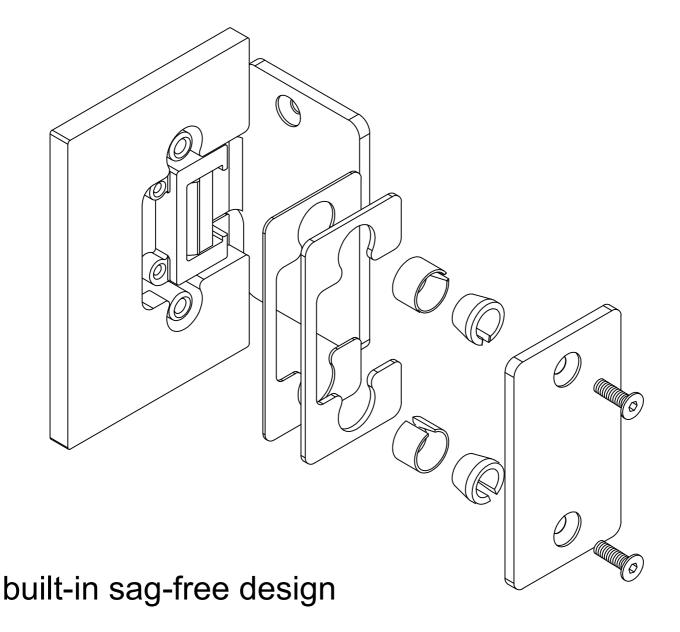
Nowadays, those carrying slim design with great functionalities are highly welcomed, and the prior concern comes down to "the isolation of wet & dry areas". This is due to:

- Safety concern; splatter of water during shower may cause slippery floor, increasing the risk of accidents.
- Maximizing the space efficiency, wet and dry areas can be used by different people at the same time.
- Keep the dry areas in good shape, prevent growing of mold and bacteria (especially on wooden furniture).
- Keep cleaning and maintenance simple and effortless.

With patent pending technology "Intact Seal", **Desire Shower Hinge** allows complete vinyl seal to be installed, isolates wet and dry areas in ideal performance, satisfies requirements of EN14428. **Desire Shower Hinge** available in diversified functions and various designs, fulfill the complete requirements of modern shower enclosure.

Leak-proof; Efficient; Safe; Modern Desire, your best choice!





gasket	door thickness		
	8mm	10mm	12mm
1mm	2	0	2
2mm	2	2	0

***BESTKO**

AT411A

90° wall to glass fixing (offset)

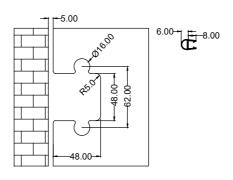
● Feature : single action, door is self-closed from 10°

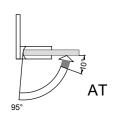
Innovation : allows complete seal installing

Finish : polished / hairline
 Material : 304 stainless steel
 Suitable Area : tempered glass
 Door Thickness : 8-12mm

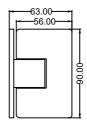
Door Weight : ≤50kg (per pair)
 Door Width : ≤1000mm
 Door Height : ≤2400mm
 Durability : 100,000 cycles
 Standard : fulfill EN14428

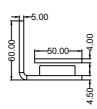
Remarks : pull out to open (from outside)











AT411B

90° wall to glass fixing (offset)

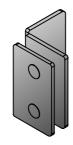
Feature : single action, door is self-closed from 10°

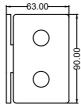
Innovation : allows complete seal installing

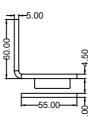
Finish : polished / hairline
 Material : 304 stainless steel
 Suitable Area : tempered glass

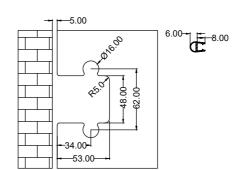
Door Thickness : 8-12mm

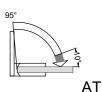
Door Weight : ≤50kg (per pair)
 Door Width : ≤1000mm
 Door Height : ≤2400mm
 Durability : 100,000 cycles
 Standard : fulfill EN14428



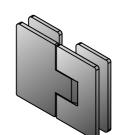


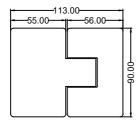


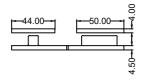




***BESTKO**







AT412A

180° glass to glass fixing

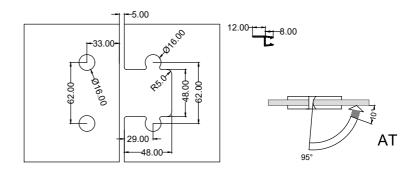
Feature : single action, door is self-closed from 10°

Innovation : allows complete seal installing

Finish : polished / hairline
 Material : 304 stainless steel
 Suitable Area : tempered glass
 Door Thickness : 8-12mm

Door Weight : ≤50kg (per pair)
 Door Width : ≤1000mm
 Door Height : ≤2400mm
 Durability : 100,000 cycles
 Standard : fulfill EN14428

Remarks : pull out to open (from outside)



AT412B

180° glass to glass fixing

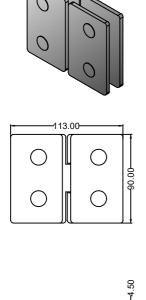
Feature : single action, door is self-closed from 10°

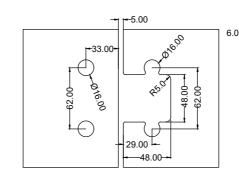
Innovation : allows complete seal installing

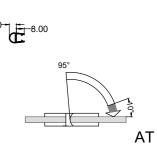
Finish : polished / hairlineMaterial : 304 stainless steelSuitable Area : tempered glass

Door Thickness : 8-12mm

Door Weight : ≤50kg (per pair)
 Door Width : ≤1000mm
 Door Height : ≤2400mm
 Durability : 100,000 cycles
 Standard : fulfill EN14428

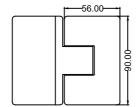


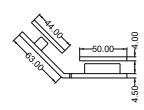




#BESTKO







AT413A

135° glass to glass fixing

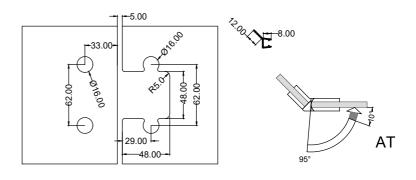
Feature : single action, door is self-closed from 10°

Innovation : allows complete seal installing

Finish : polished / hairline
 Material : 304 stainless steel
 Suitable Area : tempered glass
 Door Thickness : 8-12mm

Door Weight : ≤50kg (per pair)
 Door Width : ≤1000mm
 Door Height : ≤2400mm
 Durability : 100,000 cycles
 Standard : fulfill EN14428

Remarks : pull out to open (from outside)



AT413B

135° glass to glass fixing

Feature : single action, door is self-closed from 10°

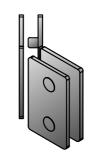
Innovation : allows complete seal installing

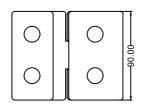
Finish : polished / hairlineMaterial : 304 stainless steelSuitable Area : tempered glass

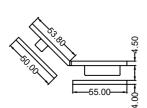
Door Thickness : 8-12mm

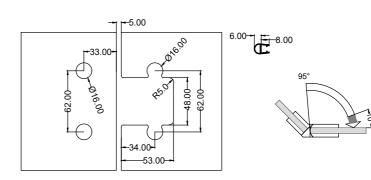
Door Weight : ≤50kg (per pair)
 Door Width : ≤1000mm
 Door Height : ≤2400mm
 Durability : 100,000 cycles
 Standard : fulfill EN14428

Remarks : push in to open (from outside)









AT

BESTKO

AT421A

90° wall to glass fixing (offset)

Feature : single action, door is self-closed from 10°

Innovation : allows complete seal installing

Finish : polished / hairline

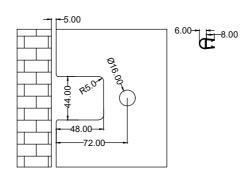
Material : 304 stainless steel

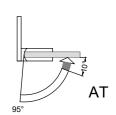
Suitable Area : tempered glass

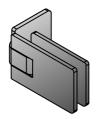
Door Thickness : 8-12mm

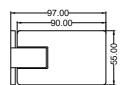
Door Weight : ≤50kg (per pair)
 Door Width : ≤1000mm
 Door Height : ≤2400mm
 Durability : 100,000 cycles
 Standard : fulfill EN14428

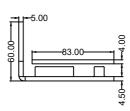
Remarks : pull out to open (from outside)











AT421B

90° wall to glass fixing (offset)

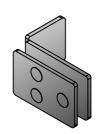
Feature : single action, door is self-closed from 10°

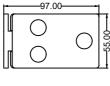
Innovation : allows complete seal installing

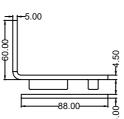
Finish : polished / hairline
 Material : 304 stainless steel
 Suitable Area : tempered glass

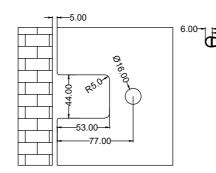
Door Thickness : 8-12mm

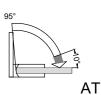
Door Weight : ≤50kg (per pair)
 Door Width : ≤1000mm
 Door Height : ≤2400mm
 Durability : 100,000 cycles
 Standard : fulfill EN14428



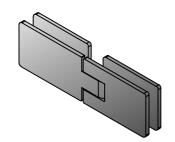


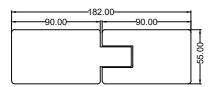


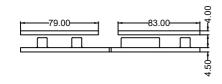












AT422A

180° glass to glass fixing

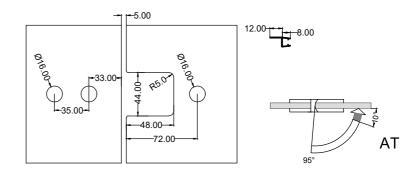
Feature : single action, door is self-closed from 10°

Innovation : allows complete seal installing

Finish : polished / hairline
 Material : 304 stainless steel
 Suitable Area : tempered glass
 Door Thickness : 8-12mm

Door Weight : ≤50kg (per pair)
 Door Width : ≤1000mm
 Door Height : ≤2400mm
 Durability : 100,000 cycles
 Standard : fulfill EN14428

Remarks : pull out to open (from outside)



AT422B

180° glass to glass fixing

Feature : single action, door is self-closed from 10°

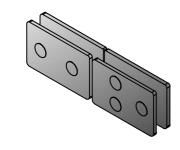
Innovation : allows complete seal installing

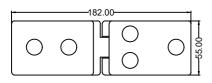
Finish : polished / hairline
Material : 304 stainless steel
Suitable Area : tempered glass

Door Thickness : 8-12mm

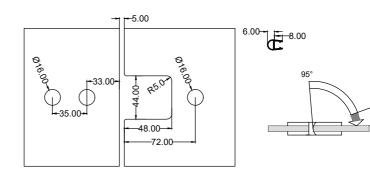
Door Weight : ≤50kg (per pair)
 Door Width : ≤1000mm
 Door Height : ≤2400mm
 Durability : 100,000 cycles
 Standard : fulfill EN14428

Remarks : push in to open (from outside)



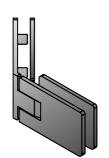


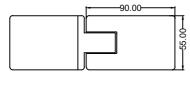


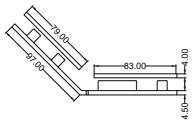


AT

BESTKO







AT423A

135° glass to glass fixing

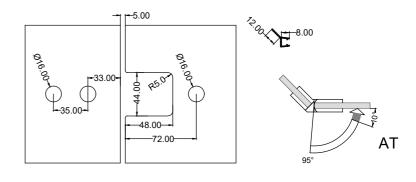
Feature : single action, door is self-closed from 10°

Innovation : allows complete seal installing

Finish : polished / hairline
 Material : 304 stainless steel
 Suitable Area : tempered glass
 Door Thickness : 8-12mm
 Door Weight : ≤50kg (per pair)

Door Width : ≤1000mm
 Door Height : ≤2400mm
 Durability : 100,000 cycles
 Standard : fulfill EN14428

Remarks : pull out to open (from outside)



AT423B

135° glass to glass fixing

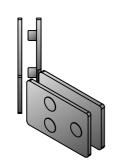
Feature : single action, door is self-closed from 10°

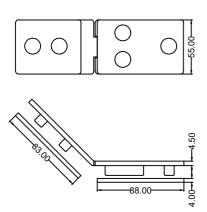
Innovation : allows complete seal installing

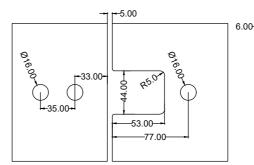
Finish : polished / hairlineMaterial : 304 stainless steelSuitable Area : tempered glass

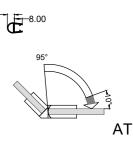
Door Thickness : 8-12mm

Door Weight : ≤50kg (per pair)
 Door Width : ≤1000mm
 Door Height : ≤2400mm
 Durability : 100,000 cycles
 Standard : fulfill EN14428









BESTKO®

HONG KONG

A: Unit 520, Metro Centre 2, 21 Lam Hing Street, Kowloon Bay

T: (852) 27578196 F: (852) 27956151 E: info@bestko.com W: www.bestko.com